

The Moderator



Kaisa Karjalainen

MiZA Coordinator



The Speaker



Gabriele Folli

Deputy Mayor for the Environment and Mobility in the Municipality of Parma

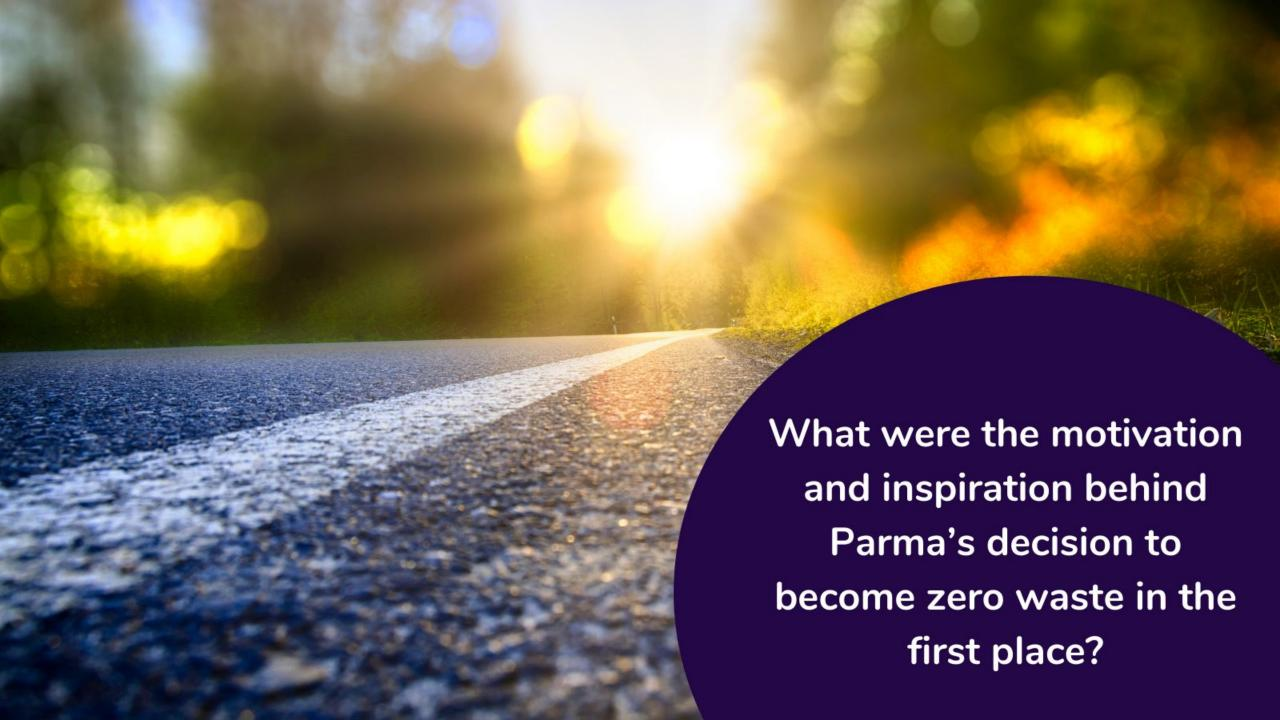




Parma before

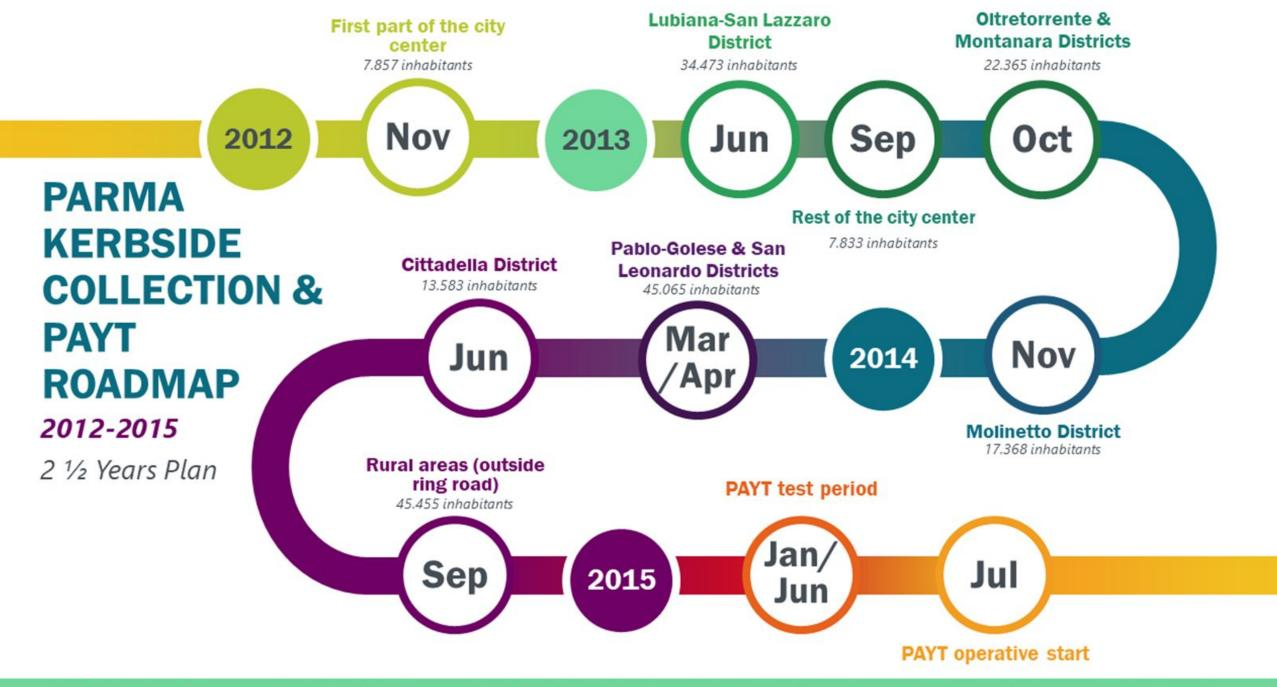


- 48,5% separate collection
- Most of the territory served with on road waste containers















Stand-up and Awareness Raising Campaigns









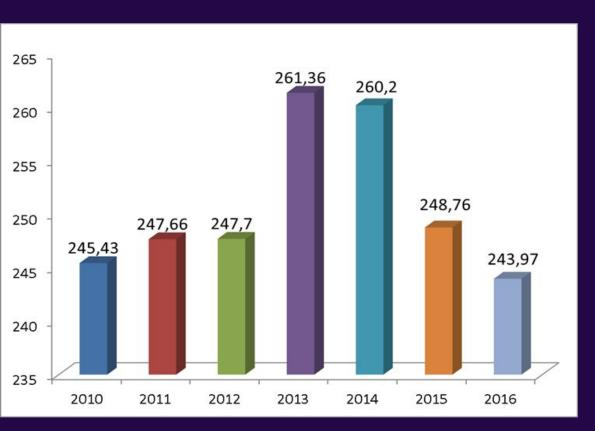


Parma vs other cities in the region

Capital cities in Emilia Romagna	Inhabitants	% separate collection	Residual waste (kg/inh/yr)	Bio-waste (kg/inh/yr)	Total urban waste (kg/inh/yr)
Parma	194.934	81%	105,92	102,52	552,11
Reggio Emilia	172.139	67%	221,00	52,41	660,11
Cesena	97.234	64%	250,56	80,50	691,96
Ferrara	132.921	63%	250,94	54,78	683,45
Modena	185.268	62%	259,43	35,55	691,46
Rimini	150.007	64%	260,62	129,39	733,76
Forli	118.263	62%	272,20	49,24	716,82
Bologna	389.261	48%	296,01	54,90	571,82
Piacenza	103.262	57%	317,10	45,30	745,67
Ravenna	159.522	56%	337,98	37,30	771,90



Comparing the waste bill between capital cities in Emilia-Romagna



CITY	TARI 2017	TARI 2016	Diff % 2017/2016
Ravenna	€ 242	€ 239	1,30%
Parma *	€ 244	€ 244	0,00%
Cesena	€ 276	€ 263	4,90%
Piacenza	€ 276	€ 276	0,00%
Rimini	€ 279	€ 277	0,70%
Forlì	€ 284	€ 279	1,80%
Bologna	€ 286	€ 286	0,00%
Modena	€ 293	€ 288	1,70%
Reggio E.	€ 303	€ 295	2,70%
Ferrara	€ 325	€ 325	0,00%

Waste bill evolution during PAYT application in Parma





Public water dispensers


- 5 public water dispensers
- More than 40.000
 liters/month supplied





Public water in school canteens

Elimination of plastic bottles in school canteens (93 schools; more than 15.500 children involved)





Installation of 5
eco-vending machines
that accept packaging
waste such as plastic
bottles, metal cans, etc
and issue a bonus
discount.















Questions?

#AskMiZA

Thank you

Mission Zero Academy

hello@missionzeroacademy.eu

www.missionzeroacademy.eu

